

The Poplar

elevations



The Poplar – Elevation BSB4 **3 BEDROOMS**, **2 BATHS**



ELEVATION ASR2



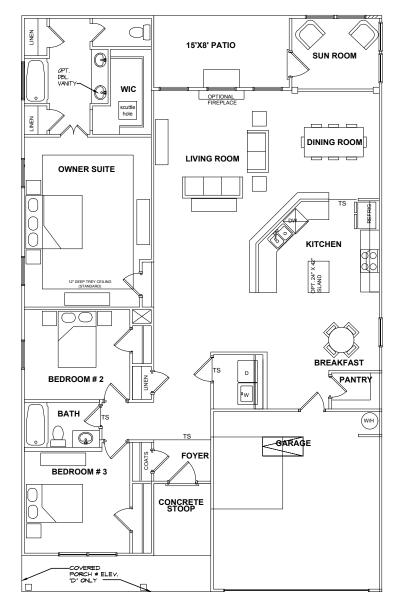
ELEVATION DSR2

ੰ

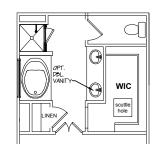


The Poplar

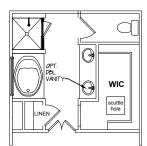
floor plan



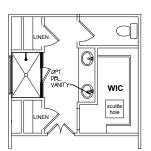
MAIN FLOOR



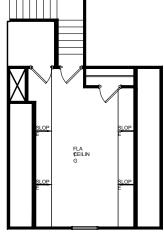
Optional Owner's Bath with Garden Tub & 42" Shower



Optional Owner's Bath with Garden Tub & 36" Shower



Optional Owner's Bath with 5' Shower



 BEDRM
 BEDRM

 #4
 Optional 4th Bedroom and 3rd Bath in lieu of Bonus

Room

Optional Bonus Room

Drawings are for illustrative purposes only and may vary in precise detail from the actual plans and specifications. Information is believed accurate but is not warranted and is subject to changes, omissions, errors and withdrawal without notice. See agent for details. 10-02-19