

The Waterford

elevations



ELEVATION ASR3

The Waterford – Elevation BSR2 3 **BEDROOMS**, 2.5 **BATHS**

Drawings are for illustrative purposes only and may vary in precise detail from the actual plans and specifications. Information is believed accurate but is not warranted and is subject to changes, omissions, errors and withdrawal without notice. See agent for details. 11.20.2023

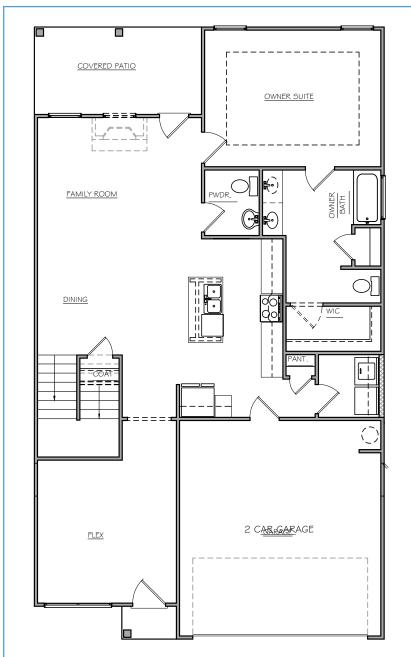
ً

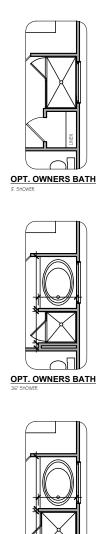
PiedmontResidential.com



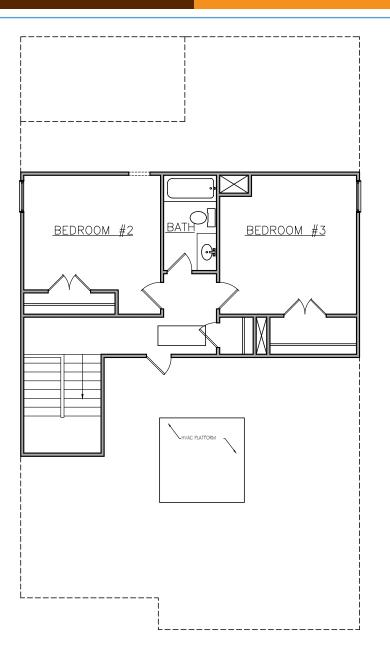
The Waterford

floor plans





OPT. OWNERS BATH



Drawings are for illustrative purposes only and may vary in precise detail from the actual plans and specifications. Information is believed accurate but is not warranted and is subject to changes, omissions, errors and withdrawal without notice. See agent for details. 11.20.2023

́⊡

PiedmontResidential.com